

2024 OUTLOOK

# Goldilocks: Exit stage right

# Contents

IN'	VESTMENT OUTLOOK	3	
1.	Introduction	4	
2.	Three scenarios	5	
3.	Four factors	7	
4.	Financial markets outlook	13	
5.	Summary	18	
SU	SUSTAINABLE INVESTING OUTLOOK		
1.	Introduction	20	
2.	The five most impactful SI regulations	22	
3.	Predicting next year's ESG-bond market growth	25	
4.	Shareholder action: what can we expect from the 2024 AGM season?	27	
5	Conclusion	29	

Marketing materials for professional investors only, not for onward distribution

# Investment outlook

A soft landing narrative has become the overwhelming consensus view. According to this narrative, Powell and Lagarde have the rare opportunity of defeating inflation without tanking the economy in terms of rising unemployment. We think this is nothing short of a fairy tale outcome.

## 1. Introduction: Fooled by variable lags

The economist community deeply believes that economic reality is deterministic, and still, risk analyst Nassim Taleb points out that randomness may fool us all in the end.

Back in 2022, the majority of economists (us included) were predicting a Eurozone and US recession within the next 12 months. The unconditional probability for a US recession seemed sky-high. Not only were there reliable recession indicators – an inverted US yield curve – but also a timely April 2022 study reminded us that historically, a US recession arises in 100% of the cases within one year whenever inflation is above 5% and unemployment below 5% on a quarterly basis.

History also showed that an aggressive monetary policy tightening stance, like the Fed adopted in early 2022, often saw a steep trade-off between lower inflation on the one hand and rising unemployment on the other. A hard landing for the US economy was near unavoidable.

Yet, defying economic logic, the US economy has been enjoying surprising resilience in 2023 showing a rare amalgamate of historical lows in US unemployment persisting amid disinflation and the steepest monetary policy tightening cycle of the past four decades. This so-called "immaculate disinflation" as referenced by Bernanke and Blanchard has not been confined to the US.¹ The Eurozone is also experiencing spotless disinflation as unemployment reached an all-time low of 6.4% for the common currency block. Consumer spendthrift proved far more resilient than expected.

A soft landing narrative has become the overwhelming consensus view. According to this narrative, Powell and Lagarde have the rare opportunity of defeating inflation without tanking the economy in terms of rising unemployment. The Fed's own projections show a median unemployment of 4.1% for 2024 and a core PCE inflation of 2.6%. We think this is nothing short of a fairy tale outcome.

<sup>&</sup>lt;sup>1</sup> Blanchard, O. and Bernanke, B., What Caused the Us Pandemic-Era Inflation? (June 2023). NBER Working Paper No. w31417, Available at SSRN: https://ssrn.com/abstract=4497998

## 2. Three scenarios

#### Base case

In our view, 2024 will be the swan song for immaculate disinflation. Next year will likely see stagnant G7 economies as high real rates start to dent real activity, exhausting consumer spending power and crowding out corporate investment activity. Yet, lacking broad weakness in corporate/housing balance sheets prevents a classic recession. China faces a totally different macro regime fending off Japanification as it continues its piecemeal stimulus approach. China manages to avoid entrenched outright deflation but a continuing downward trend in home sales and house prices inhibits a sustainable domestic consumption rebound.

While below-trend real activity growth in advanced economies will initially spur further headline disinflation, core inflation ultimately fails to move consistently well below 3%. The steep Phillips curve that has been the key driver of the immaculate disinflation narrative in 2023 is about to flatten again now that inflation is at lower levels; reducing inflation from 3% to 2% will therefore come at a higher unemployment cost and will prove to be much more difficult. Also, producer prices, which led headline inflation lower in 2023, will return in 2024 on the back of a modest recovery in the global manufacturing cycle, increasing external demand from China and higher energy prices. In addition, the tailwind from a decades-long disinflationary boost from globalization is reversing into an inflationary headwind for producers as global trade intensity decelerates. The increased efforts made by corporates to internalize their carbon footprint also cap disinflation.

Central bankers in global cycle-leading, small open economies, like Klaas Knot from the Netherlands, have been welcoming the transition from immaculate disinflation into a rare 'stagflation coinciding with full employment' that has been taking shape as the Netherlands entered a formal recession in Q2 2023. This might be a precursor for the rest of Europe in early 2024. While immaculate disinflation might initially be followed by a benign type of stagflation in G7 economies, this will likely prove to be a highly unstable macroeconomic equilibrium. Ultimately, the bite of longer, higher real rates will trigger a more sinister transition toward 2025 as initial cracks in the labor market propagate into full fracture, with unemployment rising by 1-2% instead of 0.3% as both the Fed and ECB envisage for 2024.

" In our view, 2024 will be the swan song for immaculate disinflation

#### Alternative scenarios

In our bull case we envisage a 'soft landing with jobs aplenty' for the G7 economies. Immaculate disinflation continues and remains increasingly spurred by evidence that unit labor costs are kept in check by advances in productivity as Al adoption has broadened. Core inflation drops within the 2-2.5% range, allowing central banks to cut rates. Biden's intense diplomacy with China paves the way for appeasement. Earnings recover from Q1 2024 onward as sales growth rebounds and pricing power returns. Spreads and equity multiples compress, the bond-equity correlation turns negative again.

In our bear case, 'stagflation bites', the world is confronted by yet another negative supply shock emanating from geopolitical turbulence, most likely from an escalation of the Israeli-Palestine conflict. Though the spike in oil prices proves to be short-lived, it pushes the global economy in a genuine recession with inflation remaining well above central bank targets. This would restrict central banks to cut rates by the usual 400 bps during a recession. Earnings decline by 20%, high yield spreads blow out while equity markets enter a new bear market.

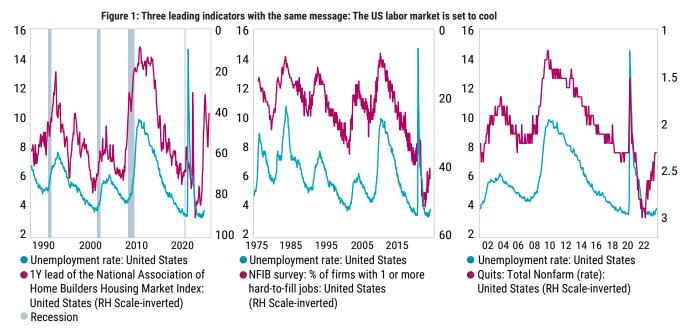
## 3. Four factors to consider

Diving deeper into our base case, we think the consensus soft landing narrative will be challenged as four factors that have contributed to a surprising resilient global economy in 2023 are set to fade in the next 6-12 months.

#### 1. Further disinflation coinciding with higher job losses

Central banks have so far engineered the easy part of the disinflation process, now they are up for the difficult part. When initial inflation is high as it has been in the past year, the cost of disinflation in terms of job losses is fairly low, since the Phillips curve is quite steep in high inflation settings. Higher interest rates initially remove excess vacancies present in an overheated economy without directly cutting into actual jobs. In addition, the latest literature shows that deglobalization and digitalization also create steeper Phillips curves. However, once inflation subsides to lower levels, the Phillips curve flattens, implying disinflation starts to trigger proportionally more job losses compared to the high inflation episode.

For the US, our calculations show that bringing inflation down by 25 bps typically requires a 1% rise in unemployment on an annual basis, whereas over the past 12 months reducing inflation by a similar 25 bps only required a <0.1% rise in unemployment, as the Phillips curve was very steep. Therefore, the last mile for developed market (DM) central banks, bringing inflation down from the current 4% to 2% will likely see increasing job losses as the Phillips curve normalizes. In the Eurozone, we already see steeper declines in the number of vacancies in Germany and Spain while three US leading labor market indicators suggest US unemployment could very well end up between 5-6% in 2024 in our base case. Declining quits, declining housing market sentiment and a reported easing to fill outstanding vacancies by employers all signal the tide in the US labor market is about to turn.



Source: LSEG Datastream, Robeco

## Will the labor market cool enough? Central banks may be reluctant to cut amid a sticky core inflation backdrop.

We therefore expect to see stagnant DM economies in 2024 as the thrust of a hot labor market peters out. However, even an uptick in unemployment consistent with what leading indicators at this juncture suggest could still see core inflation remain stuck around 3% in 2024. This stagflationary twist will keep the Fed unhappy and reluctant to cut. For instance, the NFIB leading indicator '1 or more jobs hard to fill' needs a further decline below the 40% level to see core inflation ex-shelter drop toward 2%.

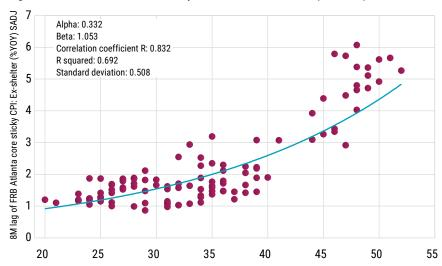


Figure 2: A lot of labor market slack is required to see US core inflation (ex-shelter) back at 2%

• Seasonal adjustment (additive) of NFIB survey: Percentage of firms with 1 or more hard-to-fill jobs

Source: LSEG Datastream, Robeco

#### 2. Fading rate immunization

Sovereigns, corporates and households have managed to establish very low interest rates in the QE era and the post-pandemic aftermath while also extending the duration of their debt, thereby immunizing their sensitivity to a rising interest rate environment. The post-GFC deleveraging phase also saw a shift toward fixed rate funding. Capital markets have functioned remarkably well in recent years, facilitating corporates and households and provided abundant cheap funding, keeping even zombie companies afloat. The year 2021 saw record-low delinquencies in both the household and the corporate sector but has troughed after central banks embarked on their 2022 tightening cycle. Effective immunization against a higher interest rate regime is set to fade further.

#### Sovereigns: New net issuance does not come cheap

For sovereigns, net issuance will likely increase sharply in 2024, and net cash requirement could amount to 15% of the market size.. With sovereign yields now at a 15-year high, this issuance could become expensive for several reasons. First, gross issuance will increase, partially as a result of the post-pandemic move toward pro-cyclical fiscal expansion. Continued fiscal expansion with real GDP growth already above trend prevents the necessary economy cooling to bring US inflation under control. Worries about fiscal slippage have partially contributed to the recent bear

steepening in the US yield curve. Any further downgrades in the US credit rating - due to fiscal slippage or stickier-than-expected core inflation (2.6% for core PCE inflation by 2025) - could keep bond traders on edge. Second, central banks planning to shrink their balance sheets further into 2024 will also increase net sovereign bond supply. For instance, the ECB will likely reconsider whether to continue its PEPP reinvestments in early 2024. Third, higher interest expenditures on outstanding debt also requires more issuance. For the US, CBO estimates suggest net interest outlays for the US Treasury will amount to 2.7% of nominal GDP in 2024, the highest since 1998. As long as US fiscal efforts increasingly are allocated toward categories with a low or even negative fiscal multiplier (defense spending notoriously falls into the latter category) a procyclical fiscal policy stance ultimately becomes self-defeating.

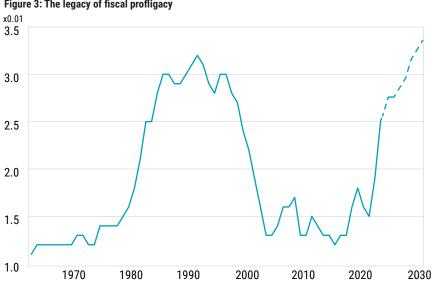


Figure 3: The legacy of fiscal profligacy

• CBO forecast survey: Net interest outlay projection as % nominal GDP: United States Source: LSEG Datastream, Robeco

#### Corporates: Decompression trade has begun reflecting refinancing risk

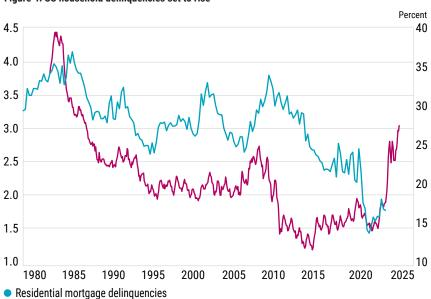
For corporates, IG and HY debt issuers are facing a maturity wall in 2025/2026 and are already forced to go to the market next year as refinancing dates approach. Presently, the BIS sees a more pronounced maturity wall for IG in 2024 and warns that "even solid balance sheets are poised to feel the effects of higher rates". There are several indicators that suggest something is on the boil and central bank tightening has started to bite. While US corporate bankruptcy filings have risen by 29% since Q3 2022, the rising cost of UK capital is now most often cited as the key reason that limits corporates' capital expenditures. In Germany, insolvencies have risen by 37% since last year. The HY market has started to pay attention. Spreads increased in September, but are still short of levels consistent with mild recession. Further corporate spread decompression into 2024 should reflect deteriorating balance sheet quality on the back of worsening interest coverage ratios.

#### Households: Running out of credit leeway

A similar phenomenon is observable in the household sector. While mortgage delinquencies have risen from their all-time low in 2021, they are still subdued at 1.75%. However, looking at mortgage payments as a percentage of US household income, delinquencies are likely to rise even as the peak in mortgage delinquencies might very well materialize in 2025 instead of 2024. A further deterioration in US housing affordability (currently at its worst since 1985 with 26% of income going to mortgage payments) could cool housing demand and dent the wealth effect from housing.

Further US consumer exhaustion is expected, as excess savings have now been depleted, but are counterbalanced by a surge in revolving consumer credit. This offset is however increasingly challenged by prohibitive consumer credit interest rates. Home equity seems to have peaked, removing a tailwind for consumption expenditures. As a result, US retail sales volumes have been flatlining recently and we expect US consumption growth to decelerate to a below-trend pace in 2024 at a 1% annual growth rate.

In the euro area, the consumer cycle has been leading the US as retail sales volumes have been contracting. This also limits additional downside risk regarding consumer outlook relative to the US into 2024. Some stabilization is to be expected following rising real wage growth; however, elevated energy costs, rising mortgage refinancing bills and a slight deterioration in job security will probably cap willingness to spend real income growth. This could keep the recent uptrend in the Eurozone savings ratio intact, and Eurozone unemployment could increase by 0.5-1% toward 2025.



• 6Q lead of housing affordability index - payment as % of income: United States (RH Scale)

Figure 4: US household delinquencies set to rise

Source: LSEG Datastream, Robeco

#### 3. Challenging 2024 (geo)politics

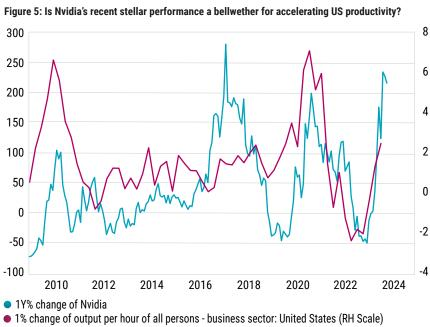
The year 2024 will see important elections within the G7: the US presidential elections are due to be held on 5 November and the European Parliament elections are due from 6 to 9 June. Both elections could be one of the most contentious elections in democratic history given the aftermath of the January 6<sup>th</sup> 2021 US Capitol attack, the rise of far-right European parties, a backdrop of wars in Ukraine and the Middle East, and a fractious relationship between the West and China. Financial markets find it difficult to predict the outcome of geopolitical events. However, rather than trying to predict outcomes, markets should instead focus on whether they accurately price the risks around potential outcomes. So far, we have seen an underreaction to the potential economic risks emanating from an increasingly fragmenting global world order. We expect the steady rise in global economic policy uncertainty to continue in the near term, which should also warrant higher risk premiums in financial assets.

## " If data is the new gold, then generative AI is key to improving its mining

#### 4. Will Al live up to its hype?

If data is the new gold, then generative AI is key to improving its mining. Shares of Nvidia\*, a prominent chips maker that de facto delivers the picks and shovels for AI engines, have almost tripled since the start of the year. This evidences that a genuine modern gold rush is underway, potentially prolonging benign disinflation by providing a welcome supply side boost to the global economy, denting unit labor costs. According to the IBM Global AI Adoption Index, only one out of five corporates worldwide wasn't planning AI adoption in 2022. However, the positive supply side potential from AI adoption has yet to show up in 2023's productivity numbers. US productivity growth remains subdued at 1.4% (year-over-year) as of Q2, below its post-Industrial Revolution 1.9% average. To paraphrase Robert Solow, we can see AI everywhere except in the productivity statistics.

<sup>\*</sup> This is not a buy, sell or hold recommendation for any particular security. The information shown is for illustrative purposes only. No representation is made that these examples are past or current recommendations, that they should be bought or sold, nor whether they were successful or not.



Source: LSEG Datastream, Robeco

A higher cost of capital will increasingly inhibit the required capital expenditures for especially smaller companies to advance toward the technological frontier in 2024. Weakness in the cloud segments from Nvidia's customers over Q3 could indicate the AI hype is dying down. Broader US capex intentions have plunged, hinting that the fixed investment contribution to GDP will likely dwindle in 2024. As such, broad AI adoption won't likely safeguard further benign disinflation. Still, productivity historically clearly lags the initial capex cycle. Some positive technology spillovers from past AI-related investments might transpire into 2024 G7 productivity growth numbers.

## 4. Financial markets outlook

Financial conditions have remained easy throughout 2023, despite significant monetary policy tightening. As measured by M2/GDP, liquidity has declined, but has still remained above pre-Covid levels. In addition, immaculate disinflation has also provided sustained thrust for risky asset performance as earnings growth surprisingly went up relative to consensus expectations.

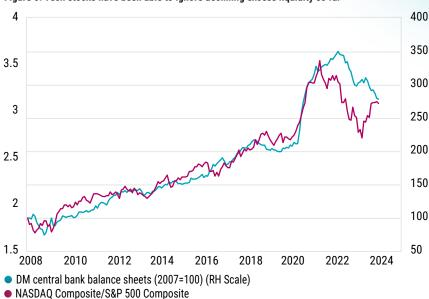


Figure 6: Tech stocks have been able to ignore declining excess liquidity so far

Source: LSEG Datastream, Robeco

#### Bond and rates outlook: The steepened trade is not exhausted

Central banks have been unusually hawkish. For instance, the Fed normally cuts interest rates whenever the ISM declines below 50, even when inflation is still above target (the exception being the Volcker era in the early 1980s). However, with immaculate disinflation about to end in our view, we are approaching a phase in the monetary policy cycle where the trade-off between targeting inflation and maintaining full employment becomes steeper. Central banks will settle in on the rates plateau, emphasizing that rates will stay high for a prolonged period to see how things balance out. Regardless, while the hawkish pause might take even longer than currently discounted in the Fed funds futures curve, the change of gear could be abrupt, with the Fed policy rate likely ending up below the 4.75% market projection by the end of 2024.

It has been another tough year for global bond investors as the widely anticipated peak in sovereign bond market yields didn't materialize in early 2023. The emerging 'higher for longer' narrative on policy rates as well as worries about US fiscal slippage saw US 10Y yields surging to 5% instead. The peak in yields might still be ahead of us now that data dependent central bankers are settling in on the policy rate plateau, leaving it up to the bond market to figure out whether further action is needed in absence of strong forward guidance. Even the Japanese bond market won't escape this dynamic. History shows that the peak level in the US 10Y came very close to the prevailing peak in the policy rate in the last cycles, which could therefore see the US 10Y peak a bit above 5%

this time around. As long as US CPI is not convincingly below 3%, US long bonds are not a good hedge for equity risk.



Figure 7: 10Y Treasuries likely to peak, but below peak Fed funds rate

Source: LSEG Datastream, Robeco

With the Fed on hold for now, any further positive macroeconomic surprises for the US economy could create additional bear steepening, perhaps fueled by worries about net supply in 2024 with fiscal slippage requiring a higher term premium as well. Our analysis shows that curves typically steepen before the onset of recession, with the last four cycles seeing an average positive 60 bps spread between 10Y versus 2Y US Treasury yields at the start of the NBER recession.

	10-2s at onset of recession (in %)	10-2s level at which first fed cut appeared (in %)
Jul/90	0.4	0.4
Mar/01	0.7	0.5
Dec/07	1.0	0.6
Feb/20	0.2	0.0
Average	0.6	0.4

If history repeats itself, there could be additional curve steepening ahead of us into 2024, though it is unlikely that this fully classifies as bear steepening (i.e. predominantly driven by the long end of the curve), especially if we are approaching a US slowdown. As cracks in the US labor market become more obvious into H2 2024, increased odds of the Fed cutting would see bear steepening morph into bull steepening, with the 2Y end of the curve rallying in particular. Usually, 10Y US Treasury yields decline by 60 bps after a peak in the Fed policy rate within the following 12 months. While the UK and US long end of the curve looks attractively valued to enter a long duration position, our valuation models point out the 10Y Bund is still not cheap.

For risky fixed income, investment grade and high yield, we observe that the spread decompression trade has started, however its vantage point are stretched valuation levels. Our HY fair value model suggests the current market should trade around the 560 bps level instead of sub-500 bps. Even a mild recession typically sees HY spreads in the 700-800 bps range. A 200-300 bps spread widening in 2024 for global HY would not be inconsistent with the market recognizing that refinancing risk is on the rise while interest coverage deteriorates on the back of disappointing earnings (see equity section). Corporates with above average cash levels will be relatively shielded nonetheless. A good entry point for high yield could emerge in 2024 as this asset class is already relatively attractively valued versus equities. Meanwhile, high yield typically outperforms equities on a 12-month horizon once spreads are above 700.

#### Equity markets outlook: Earnings face headwinds

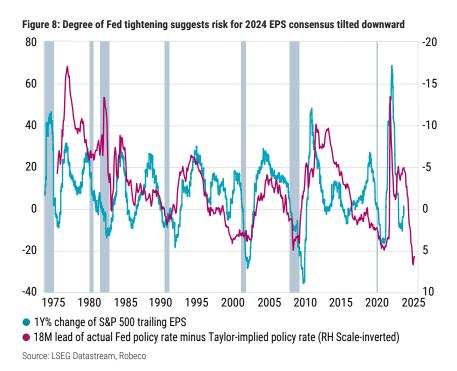
We think the equity market consensus is correct in expecting multiple compression for 2024 in light of a further expected decline in excess liquidity, turbulent geopolitics requiring higher risk premia, and the drag of high real interest rates for longer. Yet in our view the market is overestimating earnings growth. During economic slowdown, typically both multiples and earnings contract. The current consensus 2024 MSCI ACWI EPS growth forecast at 11.4% is hard to square with our view that G7 economies will largely be stagnant in 2024. After reaching a peak in G7 policy rates, the MSCI ACWI earnings per share typically declines by 2% in the subsequent six months and by almost 10% in the next year.

MSCI AC World EPS following peak G7 policy rates

	T+6M	T+12M		
Feb/95	-5.3%	-16.2%		
Dec/00	-3.2%	-21.3%		
Aug/07	3.7%	2.2%		
Dec/18	-1.7%	-4.0%		
Average	-1.6%	-9.8%		

Our Fed tightening metric (actual policy rate minus Taylor rule estimate) also hints at further weakness in overall earnings before a sustainable recovery can take hold.

"A good entry point for high yield could emerge in 2024 as this asset class is already relatively attractively valued versus equities



"The major upside risk to our base case view is the potential for strong multiple expansion in the broad equity market

To summarize, the risks for the consensus 2024 earnings outlook are tilted to the downside in our view. However, an exception to this is Europe where EPS consensus growth estimates seem too downbeat at 3%, even if one sees only a sluggish recovery take hold after a mild Eurozone recession late 2023/early 2024. Buyback activity from cash-rich European companies provides a floor. Japan's equity market is not expensive on forward P/E. Relative performance of Japan versus MSCI AC World has lagged the weakening JPY, reflecting future yen appreciation. If USD-JPY stays above 130 into 2024, this could be a tailwind for Japanese exporters.

The EM equities discount versus DM equities is above historical average (35% discount on P/E). We see a good entry point for the emerging market (EM) as USD peaks and the flurry of recent stimulus measures in China starts to pay off and provides thrust for broader EM. However, the projected 15% consensus EPS 12M forward growth remains a very high hurdle to meet against the backdrop of 2024 G7 recession. Without strong recovery in global manufacturing it is difficult to stage a sustained broad rally in EM.

The US equity market is expensive, trading at a 30.8 multiple based on Shiller CAPE and has tended to trade lower on average one year after peak inversion of the 10-2s curve, corroborating our bearish view on both EPS and multiple contraction for the next six to 12 months. The major upside risk to our base case view is the potential for

strong multiple expansion in the broad equity market. This is triggered by a steep drop in real yields, as the Fed delivers rate cuts because inflation has dropped toward target during a soft landing.

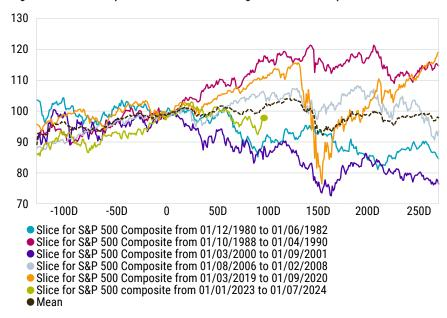


Figure 9: S&P 500 after peak 10-2s inversion: Following the Volcker era script?

Source: LSEG Datastream

#### FX outlook: Peak dollar, stronger yen

In our view, the US dollar is expensive, trading at an 18% premium on relative PPP (purchasing power parity). Also looking at 2Y rate differentials versus the euro, the euro-dollar pair should trade between 1.15-1.20. We expect a peak in the dollar rally as the Fed moves closer to the cutting phase of the cycle, moving ahead of the ECB. Another interesting pair trade to watch in 2024 is the dollar-yen as the discount of the yen on relative PPP has now even exceeded the 1982 record low at 34%. Triggers for a yen rally could be external as the Fed starts cutting policy rates or as the result of safe haven flows on the back of geopolitical turbulence. Internal triggers are the likely exit by the BoJ from its long-standing negative interest rate policy in 2024.

## 5. Summary

## SIGNPOSTS 2024

	Check list	Now	Expectations in 12 months
While earnings have been resilient, equity prices have defied the gravity pull of higher rates in 2023, derating ahead as prices react to EPS downgrades.	Valuations	•••	• • •
Corporate earnings have surprised with signs of margin recovery. Still, full impact of rates are yet to materialize. Consensus is far too optimistic about 2024 global earnings outlook.	Earnings	•••	•••
Fiscal impulse will likely fade into 2024, though it will stay net-expansionary in an important US/European Parliament election year.	Fiscal policy	•••	• • •
Policy rates will be higher for longer, as getting core inflation to the 2-2.5% bracket proves difficult.	Monetary policy		
Further (bear) steepening of the yield curve ahead, a recessionary signal. Repricing of recession risks and turbulent geopolitics will likely see long term bond yields peak in 2024. Short end of the curve holds better cards in 2024.	Yield curve slope	•••	• • •
Spreads are likely to widen on repricing recession risk in 2024/2025 and tight financial conditions. Potential good entry point for HY late 2024, but investment grade attractively valued versus HY even as it might initially continue to suffer from duration headwinds.	Spreads	•••	•••
USD is expensive on deviation from relative Purchasing Power Parity, which should trade around 1.15-1.20 based on rate differentials versus EUR. However, it remains the only US-specific 'safe haven' as fiscal slippage hurts bonds via rebuild term premium. The yen is likely to appreciate against USD.	USD	•••	•••
Mild recession will likely see oil prices trend lower but significant upside risk remains due to geopolitical volatility.	Oil/energy prices	•••	
Financial conditions are set to tighten in 2024, with potential for things to break (leveraged loans, real estate).	Financial conditions		
Housing markets will likely cool on the back of deteriorating housing affordability and delinquencies.	Housing market	•••	• • •
US and Eurozone unemployment rates will be up by 1-2% by the end of 2024 as the sacrifice ratio from tight monetary policy rises.	Labor market	•••	• • •



Even though 2023 showed considerable headwinds for sustainable investing, longterm we still see sustainability firmly entrenched in upcoming regulations, bond issuances and shareholders meetings.

# 1. Introduction: Some headwinds, but long-term regulatory support for SI

Sustainable investing ran into some headwinds in 2023. First, there was a backlash against ESG in the US driven by political opinion, which significantly impacted companies and investors on a headline basis. Second, after many years of good performance, sustainable funds – which generally invest less in fossil fuels and more in renewable energy companies – were hit by lower performance. High oil and gas prices favored fossil fuel companies, while higher interest rates deterred renewable energy projects, in an already highly competitive industry. The poorer performance was reflected in fund flows, that lagged behind traditional investments for the first time in a long while (Figure 1).

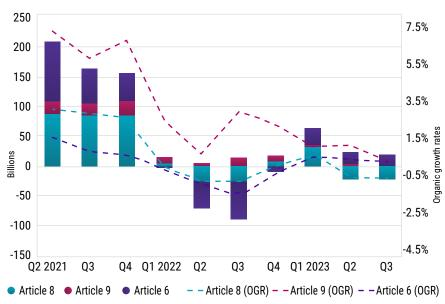


Figure 1: Quarterly fund flows Article 8 and 9 (sustainable) versus Article 6 (non-sustainable)

Source: Morningstar Direct. Data as of September 2023. Based on SFDR data collected from prospectuses on 97.6% of funds available for sale in the EU, excluding money market funds, and feeder funds.

#### Anti-ESG movement to abate?

We understand that underneath the headlines and anti-ESG vocality, most financial institutions continue to do a lot of work on sustainability and more specifically on climate. However, 'green-hushing' is afoot in the US, where ESG strategies replace the term 'ESG' with 'climate' or 'decarbonization' etc., without any changes being made to the strategy to avoid political pressure. Monetary incentives like the Inflation Reduction Act (IRA) and state subsidies are creating noticeable economic upside alongside positive climate impact, and this is also true for many red states. Meanwhile, the US SEC is working on guidelines for companies to start reporting on climate risks.

Whether or not the anti-ESG movement will become less vocal after the elections also depends on the outcome. Under the same US administration, tax credits should remain a mechanism for change. With a different outcome, however, we don't expect ongoing projects to be discontinued or rolled back. Even before the IRA was introduced, there was an enormous amount of activity already invested in renewable energy, which continued despite a Republican administration. The same will most likely be the case now. In terms of vocality, it will be difficult to predict; however, we expect the antimovement to remain strong at least on social issues.

## "New generations continue to expect financial institutions to use their influence to progress sustainable development

What do we anticipate in terms of sustainable fund flows and performance? Given the significant tail risk of oil prices remaining elevated for longer in 2024 despite weakening growth, the inflection point in the performance of sustainable funds may not yet happen in 2024. As a result, this could mean fund flows will not (yet) return to previous levels. Meanwhile, there are still good sustainable investment opportunities around. About 500 gigawatts of renewable generation capacity will be added in 2023, according to the International Energy Agency, and at least USD 1 billion a day is being spent on new solar additions alone. Even if the wind and solar sectors are both highly competitive and seemingly less attractive at the moment, there are more alluring exposures in the supply chain of these companies, such as in electricity grid equipment software where demand should exceed expectations and entry barriers are much higher.

Long-term sustainable development is still firmly supported by several key trends:

- Regulatory demand: Both in the US and worldwide, legislation is still pushing for more, not less sustainable solutions. We expect regulations fulfilling the Kunming-Montreal Global Biodiversity Framework (GBF)<sup>2</sup> to follow soon. The detrimental consequences of climate change are becoming more tangible, with biodiversity loss following in close second.<sup>3</sup>
- Client demand: Demand for sustainable investments by end clients remains high –
  issuance of green investment securities, for example green bonds, is playing into
  that trend.
- Societal demand: New generations continue to expect financial institutions to use their influence to progress sustainable development, for example by engaging with companies and voting in favor of climate action in shareholder meetings.

<sup>&</sup>lt;sup>2</sup> Adopted at the COP15 in December 2022, the Kunming-Montreal GBF sets out an ambitious pathway to reach the global vision of a world living in harmony with nature by 2050 including shorter-term targets for 2030.

<sup>&</sup>lt;sup>3</sup> Our 2023 Global Climate Survey shows that climate change and biodiversity are both top of mind for investors.

## 2. The five most impactful SI regulations

Sustainability-related regulation has grown rapidly in recent years. This includes not only investor and corporate disclosure regulations, such as the European SFDR,<sup>4</sup> the CSRD<sup>5</sup> and the US SEC Climate Disclosure Regulation,<sup>6</sup> but also industry-specific regulation designed to change corporate behavior and drive change in the real economy.

A sweep of the sustainability-related regulatory landscape uncovers over 40 different laws at various stages of development on diverse social and environmental topics. These include carbon emissions, deforestation, workers' rights, consumer privacy, healthcare, and financial literacy which are being tackled through a variety of mechanisms including disclosures, taxes, trading schemes, and behavioral standards.

Much of the regulation hails from Europe, but the US is also prolific with sustainability regulation (often at state rather than federal level) and countries in Asia and Latin America are also visible. Moreover, the impact of regulation developed in Europe and the US often extends beyond legislative borders via multinational companies and global supply chains.

Robeco's SI sector analysts have identified some of the most significant and noteworthy sustainability-related regulations. Typically, sustainability goals are aligned with desirable economic outcomes in the long run. However, in the short term companies often face higher capital expenditure needs and/or higher operating costs.

#### 2021

- Chinese Data Security Law
- Revision of Japanese Corporate Governance

#### 2022

- IRA
- US Uyghur Forced Labor Prevention Act

#### 2023

- Japanese ETS
- Cybersecurity Healthcare Legislation in US
- Japanese Green Transformation Policy
- Increased Human Capital Disclosure Requirement for Japanese Corporates

#### 2024

- CSRD
- US SEC Climate Disclosure Rule
- EU Circular Battery Legislation
- EU Network and Information Security Laws
- US National Drinking Water Regulation
- EU Digital Markets Act

#### 2025

- Hong Kong Climate Disclosure
- Deforestation Law
- Chinese Plastic Producer Responsibility Scheme
- EU Building Energy Efficiency Directive Amendment IV

#### 2026

- CBAM in EU
- CSDDD
- IRA Drug Pricing Discounts

#### 2030

- EU Circular Textile Vision

#### 2035

- De Facto EU Ban on New Internal Combustion Engine Cars

#### **Unclear timeline**

- EU Ecodesign for Sustainable Product Regulation
- EU Green Claims Directive
- US Green Guides Update
- EU Critical Minerals Act
- EU Waste Directive
- Al Regulation

<sup>&</sup>lt;sup>4</sup> Sustainable Finance Disclosure Regulation, promoting transparency toward investors from financial market participants.

<sup>&</sup>lt;sup>5</sup> Corporate Sustainability Reporting Directive, requiring large and listed companies to report on the social and environmental risks they face, and on how their activities impact people and the environment. It replaces the previous Non-financial Reporting Directive.

<sup>&</sup>lt;sup>6</sup> The SEC Climate Disclosure Rule, proposing new rules for disclosing climate-related financial risks in SEC filings. Public companies will be required to disclose their climate risk management and greenhouse gas emissions in their registration statements and annual reports.

1

The US IRA of 2022 continues to be the most financially material regulation in the energy space. Carbon capture, utilization and storage (CCUS) received a big boost in terms of financial incentives, and with more warnings in 2023 of irreversible climate damage, it's likely that investment in CCUS projects will continue to ramp up in 2024.

Exploration, production and refining companies are well placed to capture this opportunity, as they have the knowledge, economies of scale, and resources. Sustainable aviation fuels (SAF) are currently a hot topic. At the moment less than 1% of aviation fuel is bio-based, but its potential is much higher because the airline industry needs to cut emissions by 65% by 2030.<sup>7</sup> Other governments are likely to follow suit in incentivizing SAF development.

The IRA also has implications for the US healthcare sector, though the goal of making drugs more affordable will naturally dampen the pricing power of pharmaceutical companies. The impacts will not be felt until after the drug patent exclusivities start to run out. However, in 2024 companies will learn more about the price discounting that will apply in 2026. Already, the IRA is influencing biopharmaceutical companies' innovation strategies as they reassess their pipelines to prioritize larger and faster successes given the new pricing evolution guidelines.

2

The EU Regulation on deforestation-free supply chains will come into force at the end of 2024 for large companies and will have a significant impact on the supply chains of consumer companies, potentially triggering wider inflationary pressures in the next one to two years. Food producers, staples retailers and restaurant operators will need to expand their product-based due diligence on commodities (wood, palm oil, cattle, soy, cocoa, coffee) to prove they are deforestation-free.

Input materials must be traceable to an individual plot-level through satellite monitoring, or they must be proven to not infringe upon any deforestation-relevant laws of supplier countries, or human rights legislation under UN law. Corporates with advanced supply chain traceability, or those who already work with more sustainable suppliers, are likely to have an advantage, while brands with strong pricing power may be able to pass on (some) of the costs to consumers.

Others will have to develop alternative supply chains, which can be time-consuming and expensive. With sustainably sourced materials already premium-priced, this could increase the cost of food and other consumer goods. Beyond 2024, the EU Corporate Sustainability Due Diligence Directive (CSDDD) will extend requirements to human rights and other environmental issues.

3

In the real estate sector, version 4 of the Energy Performance of Buildings Directive (EPBD) is imminent with the proposal expected to take effect in 2025. On the agenda are stricter criteria for both new and old buildings, the introduction of zero-emission building requirements, calculations of life-cycle global warming potential, and minimum energy performance standards. Property investors will need to act quickly in 2024 to review portfolios and upgrade where necessary to avoid asset impairments.

<sup>&</sup>lt;sup>7</sup> IATA: https://www.iata.org/en/pressroom/pressroom-archive/2021-releases/2021-10-04-03/

4

Although less likely to bite in the next 12 months, long-term investors should be mindful of resource-related regulations coming to fruition. For example, the EU Critical Raw Materials Act will have an impact across multiple sectors. Its goal is to ensure a secure and sustainable supply of critical metals and materials in Europe, promote recycling and help meet European climate objectives.

Metal producers already committed to recycling will be well positioned for the transition and others will have to follow suit well before the implementation date of 2030 if they want to be competitive. For industries that rely on a supply of critical metals, such as technology hardware and semiconductors, there is likely to be cost pressure in the medium term if local supply capacity cannot be established quickly enough to meet demand.

5

The EU's Carbon Border Adjustment Mechanism – the 'world's first carbon border tax' came into effect in October 2023. As of now, high-emitting sectors (cement, fertilizers, iron and steel, aluminum, hydrogen, and electricity) need to declare the quantity of carbon emissions embedded in their EU imported products. While a carbon price will not be charged until 2026, when all sectors will be included, the next year or two will see companies (and their investors) trying to quantify the financial impact to their company. Recyclers and critical material producers are also well positioned, while high carbon emitters can expect higher costs.

These five key regulations merely scratch the surface of the numerous and complex impending sustainability-driven regulatory changes that will alter company behavior and operations in 2024. Regulation is often years in the making but investors need to be aware of the implications of new regulations long before they take effect.

Many of these regulatory developments will force companies to bear the costs they were previously able to pass on to society. And transitioning business models will need to factor in capital to invest in sustainable solutions, which the growing ESG market is enabling.

## 3. Predicting next year's ESG-bond market growth

ESG bond issuance, also known as GSS+ bonds, is set to increase next year, but whether it achieves record levels as in 2021 will depend on supply and demand. On the supply side, as interest rates look to decline in 2024, entities will be more willing to finance their sustainability plans at lower costs which could have positive implications for the growth of the ESG bond market. Moreover, the ongoing US anti-ESG movement might imply slower growth in issuances, yet we expect the high potential from the APAC region and other EM countries to compensate and we anticipate issuance from Europe to remain strong.

On the demand side, regulatory developments like the EU Green Bond Standard (adopted in October 2023 and expected to take effect in late 2024) and the vast number of taxonomies popping up in emerging market countries (like Brazil and Mexico) are expected to foster greater transparency and investor interest. Furthermore, a disappearing 'greenium' (borrowing cost difference between ESG and non-ESG bonds) will represent a relevant signal of a maturing market and incentivize investors to participate more actively. This aligns with an increasing appetite for impact investing strategies and the desire to demonstrate sustainability commitments.

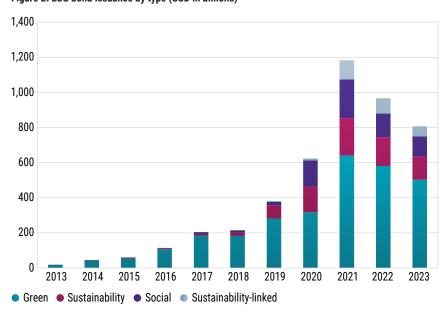


Figure 2: ESG bond issuance by type (USD in billions)

Source: Bloomberg NEF. Information as of September 2023 (2023 data YTD). For illustrative purposes only. Data does not represent any specific Robeco investment strategy.

<sup>&</sup>lt;sup>8</sup> Labeled green, social, sustainability, and sustainability-linked bonds are collectively known as thematic bonds, GSS, GSS+, ESG, or sustainable bonds (World Bank, 2022).

#### SUSTAINABLE INVESTING OUTLOOK | ESG BONDS

We expect the growth in issuance will be heterogeneous among the different segments, with green bonds expected to remain the most dynamic. Furthermore, we expect increasing diversification in the categories of green bond proceeds. While climate change mitigation remains the most dominant category, we see significant proceeds allocated to projects concerning biodiversity or the ocean economy ('blue bonds'), a trend we expect to continue. The recent guidance on blue bonds, issued by a group from both the ICMA and UN bodies, will further support the quality and issuance of these instruments.

As for social and sustainability bond sales, we also anticipate an uptick, albeit at a slower pace, driven by interest from APAC issuers (e.g., South Korea, Japan) and supranational institutions, respectively. Finally, sustainability-linked bonds might recover even further than in 2023, as more issuers are likely to implement the recommendations from ESMA and ICMA. This would thereby improve the structure of these bonds and strengthen trust from the investor side.

## 4. Shareholder action: what can we expect from the 2024 AGM season?

With the increasing importance of sustainability, shareholders have become more active in making use of their shareholder rights. Not only has participation increased, but shareholders are also changing their tune in terms of the topics they want to address. Shareholder resolutions are usually a reliable proxy for what institutional investors have on their minds.

Climate change has captured much of the attention in recent years and will continue to do so. However, resolutions on equal opportunity, diversity policies, funding, and pricing policies on vaccines have reflected pressing societal issues. Despite the lack of resolutions filed so far, initial indications suggest that climate issues will remain a focal point in 2024. Tax transparency and artificial intelligence – topics that have long been part of Robeco's engagement program – have recently captured the interest of several investors and we expect further resolutions to be filed on these topics.

#### Road back to reason?

As shareholder discussions start to reflect wider societal concerns, these discussions have also become more polarized and politicized. This has given rise to a so-called anti-ESG movement that has posited itself against the idea that the investment arena should make space for ESG. Several shareholder resolutions were filed to oppose CEOs who had become too 'woke' and were perceived as seeking a broader perspective than only chasing the bottom line.

On the other hand, several ESG-minded shareholders are frustrated with the slow progress on topics like climate change and Sustainable Development Goals, often leading them to escalate their engagement and take stronger positions in voting. Regardless, it seems as if the upward trend for support on E&S resolutions retracted in the last two years (see Figure 3), with public debate focused on the far end of the spectrum and a lack of emphasis on practical progress. In order to shift the narrative, rather than focusing on disagreement the conversation should focus on achievable results in the medium term and planning for the longer term. Our expectation for the next year is that ahead of several key elections, the tone around AGMs in 2024 will revolve around escalation before there is a return to constructive dialogue.

#### SRD 2.0

The implementation of the amended Shareholder Rights Directive (SRD) required EU companies to ask for shareholder approval on their remuneration policies every four years as of 2020. Companies engaged in ongoing dialogue with their shareholders on remuneration plans generally avoided any unwanted surprises.

However, those companies that had ignored market dissatisfaction and failed to obtain necessary approval were forced into more discussions between remuneration committees and shareholders as a consequence of insufficient remuneration resolutions. As companies have to request shareholder approval on their policy every four years, 2024 will probably trigger more debate. This provides an opportunity to further push for incentive structures that align management with investor needs, both from a financial and sustainability perspective.

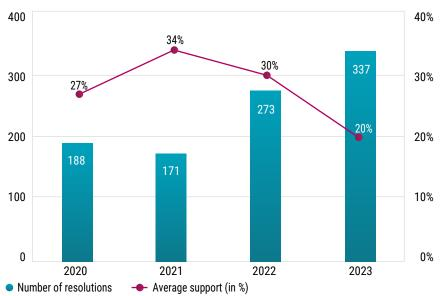


Figure 3: Environmental and social shareholder resolutions: Volume and average support

Source: Morningstar proxy-voting database. Data as of 28 August 2023. Note: Chart shows data for US companies for proxy years ended 30 June.

## 5. Conclusion: navigating change

Even though 2023 showed considerable headwinds for sustainable investing (and we cannot guarantee tailwinds will blow again in 2024), long-term we still see sustainability firmly entrenched in upcoming regulations, bond issuances and shareholders meetings. The five key ESG regulations discussed in this chapter merely scratch the surface of the numerous and complex sustainability-driven regulatory changes that are set to alter the behavior of companies in 2024 and have a lasting impact on how companies operate. Investors beware! ESG and sustainability bonds will continue to gain interest. The disappearance of the 'greenium', the cost advantage of ESG bonds over non-ESG bonds, signifies a maturing market and may encourage increased and more investor participation.

Lastly, at companies' AGMs, proponents and opponents will continue to address ESG issues via shareholder proposals. With the public debate focused on the far ends of the spectrum, we believe there is not enough emphasis on practical progress. The conversation should be more productive and focused on achievable results and forward panning. Our expectation is, however, that with several key elections coming up, the tone around AGMs in 2024 will continue to trend toward escalation, before shifting back to constructive dialogue.

## Important information

Robeco Institutional Asset Management B.V. has a license as manager of Undertakings for Collective Investment in Transferable Securities (UCITS) and Alternative Investment Funds (AIFs) ("Fund(s)") from the Netherlands Authority for the Financial Markets in Amsterdam. This marketing document is intended solely for professional investors, defined as investors qualifying as professional clients, who have requested to be treated as professional clients or are authorized to receive such information under any applicable laws. Robeco Institutional Asset Management B.V. and/or its related, affiliated and subsidiary companies, ("Robeco"), will not be liable for any damages arising out of the use of this document. Users of this information who provide investment services in the European Union have their own responsibility to assess whether they are allowed to receive the information in accordance with MiFID II regulations. To the extent this information qualifies as a reasonable and appropriate minor non-monetary benefit under MiFID II, users that provide investment services in the European Union are responsible for complying with applicable recordkeeping and disclosure requirements. The content of this document is based upon sources of information believed to be reliable and comes without warranties of any kind. Without further explanation this document cannot be considered complete. Any opinions, estimates or forecasts may be changed at any time without prior warning. If in doubt, please seek independent advice. This document is intended to provide the professional investor with general information about Robeco's specific capabilities but has not been prepared by Robeco as investment research and does not constitute an investment recommendation or advice to buy or sell certain securities or investment products or to adopt any investment strategy or legal, accounting or tax advice. All rights relating to the information in this document are and will remain the property of Robeco. This material may not be copied or shared with the public. No part of this document may be reproduced or published in any form or by any means without Robeco's prior written permission. Investment involves risks. Before investing, please note the initial capital is not guaranteed. Investors should ensure they fully understand the risk associated with any Robeco product or service offered in their country of domicile. Investors should also consider their own investment objective and risk tolerance level. Historical returns are provided for illustrative purposes only. The price of units may go down as well as up and past performance is no guarantee of future results. If the currency in which the past performance is displayed differs from the currency of the country in which you reside, then you should be aware that due to exchange rate fluctuations the performance shown may increase or decrease if converted into your local currency. The performance data do not take account of the commissions and costs incurred when trading securities in client portfolios or for the issue and redemption of units. Unless otherwise stated, performances are i) net of fees based on transaction prices and ii) with dividends reinvested. Please refer to the prospectus of the Funds for further details. Performance is quoted net of investment management fees. The ongoing charges mentioned in this document are the ones stated in the Fund's latest annual report at closing date of the last calendar year. This document is not directed to or intended for distribution to or for use by any person or entity who is a citizen or resident of or located in any locality, state, country or other jurisdiction where such distribution, document, availability or use would be contrary to law or regulation or which would subject any Fund or Robeco Institutional Asset Management B.V. to any registration or licensing requirement within such jurisdiction. Any decision to subscribe for interests in a Fund offered in a particular jurisdiction must be made solely on the basis of information contained in the prospectus, which information may be different from the information contained in this document. Prospective applicants for shares should inform themselves as to legal requirements which may also apply and any applicable exchange control regulations and taxes in the countries of their respective citizenship, residence or domicile. The Fund information, if any, contained in this document is qualified in its entirety by reference to the prospectus, and this document should, at all times, be read in conjunction with the prospectus. Detailed information on the Fund and associated risks is contained in the prospectus. The prospectus and the Key Information Document (PRIIP) for the Robeco Funds can all be obtained free of charge from Robeco's websites.

#### Additional information for US investors

Robeco is considered "participating affiliate" and some of their employees are "associated persons" of Robeco Institutional Asset Management US Inc. ("RIAM US") as per relevant SEC no-action guidance. Employees identified as associated persons of RIAM US perform activities directly or indirectly related to the investment advisory services provided by RIAM US. In those situations these individuals are deemed to be acting on behalf of RIAM US, a US SEC registered investment adviser. SEC regulations are applicable only to clients, prospects and investors of RIAM US. RIAM US is a wholly owned subsidiary of ORIX Corporation Europe N.V. and offers investment advisory services to institutional clients in the US.

#### Additional information for US Offshore investors - Reg S

The Robeco Capital Growth Funds have not been registered under the United States Investment Company Act of 1940, as amended, nor the United States Securities Act of 1933, as amended. None of the shares may be offered or sold, directly or indirectly in the United States or to any US Person. A US Person is defined as (a) any individual who is a citizen or resident of the United States for federal income tax purposes; (b) a corporation, partnership or other entity created or organized under the laws of or existing in the United States; (c) an estate or trust the income of which is subject to United States federal income tax regardless of whether such income is effectively connected with a United States trade or business. In the United States, this material may be distributed only to a person who is a "distributor", or who is not a "US person", as defined by Regulation S under the U.S. Securities Act of 1933 (as amended).

## Additional information for investors with residence or seat in Australia and New Zealand

This document is distributed in Australia by Robeco Hong Kong Limited (ARBN 156 512 659) ("RIAM BV"), which is exempt from the requirement to hold an Australian financial services license under the Corporations Act 2001 (Cth) pursuant to ASIC Class Order 03/1103. Robeco is regulated by the Securities and Futures Commission under the laws of Hong Kong and those laws may differ from Australian laws. This document is distributed only to "wholesale clients" as that term is defined under the Corporations Act 2001 (Cth). This document is not intended for distribution or dissemination, directly or indirectly, to any other class of persons. In New Zealand, this document is only available to wholesale investors within the meaning of clause 3(2) of Schedule 1 of the Financial Markets Conduct Act 2013 (FMCA). This document is not intended for public distribution in Australia and New Zealand. Additional information for investors with residence or seat in Austria This information is solely intended for professional investors or eligible counterparties in the meaning of the Austrian Securities Oversight Act.

#### Additional information for investors with residence or seat in Brazil

The Fund may not be offered or sold to the public in Brazil. Accordingly, the Fund has not been nor will be registered with the Brazilian Securities Commission (CVM), nor has it been submitted to the foregoing agency for approval. Documents relating to the Fund, as well as the information contained therein, may not be supplied to the public in Brazil, as the offering of the Fund is not a public offering of securities in Brazil, nor may they be used in connection with any offer for subscription or sale of securities to the public in Brazil.

#### Additional information for investors with residence or seat in Brunei

The Prospectus relates to a private collective investment scheme which is not subject to any form of domestic regulations by the Autoriti Monetari Brunei Darussalam ("Authority"). The Prospectus is intended for distribution only to specific classes of investors as specified in section 20 of the Securities Market Order, 2013, and must not, therefore, be delivered to, or relied on by, a retail client. The Authority is not responsible for reviewing or verifying any prospectus or other documents in connection with this collective investment scheme. The Authority has not approved the Prospectus or any other associated documents nor taken any steps to verify the information set out in

the Prospectus and has no responsibility for it. The units to which the Prospectus relates may be illiquid or subject to restrictions on their resale. Prospective purchasers of the units offered should conduct their own due diligence on the units.

#### Additional information for investors with residence or seat in Canada

No securities commission or similar authority in Canada has reviewed or in any way passed upon this document or the merits of the securities described herein, and any representation to the contrary is an offence. Robeco Institutional Asset Management B.V. relies on the international dealer and international adviser exemption in Quebec and has appointed McCarthy Tétrault LLP as its agent for service in Quebec.

## Additional information for investors with residence or seat in the Republic of Chile

Neither Robeco nor the Funds have been registered with the Comisión para el Mercado Financiero pursuant to Law no. 18.045, the Ley de Mercado de Valores and regulations thereunder. This document does not constitute an offer of or an invitation to subscribe for or purchase shares of the Funds in the Republic of Chile, other than to the specific person who individually requested this information on their own initiative. This may therefore be treated as a "private offering" within the meaning of Article 4 of the Ley de Mercado de Valores (an offer that is not addressed to the public at large or to a certain sector or specific group of the public).

#### Additional information for investors with residence or seat in Colombia

This document does not constitute a public offer in the Republic of Colombia. The offer of the fund is addressed to less than one hundred specifically identified investors. The fund may not be promoted or marketed in Colombia or to Colombian residents, unless such promotion and marketing is made in compliance with Decree 2555 of 2010 and other applicable rules and regulations related to the promotion of foreign funds in Colombia. The distribution of this Prospectus and the offering of Shares may be restricted in certain jurisdictions. The information contained in this Prospectus is for general guidance only, and it is the responsibility of any person or persons in possession of this Prospectus and wishing to make application for Shares to inform themselves of, and to observe, all applicable laws and regulations of any relevant jurisdiction. Prospective applicants for Shares should inform themselves of any applicable legal requirements, exchange control regulations and applicable taxes in the countries of their respective citizenship, residence or domicile

## Additional information for investors with residence or seat in the Dubai International Financial Centre (DIFC), United Arab Emirates

This material is distributed by Robeco Institutional Asset Management B.V. (DIFC Branch) located at Office 209, Level 2, Gate Village Building 7, Dubai International Financial Centre, Dubai, PO Box 482060, UAE. Robeco Institutional Asset Management B.V. (DIFC Branch) is regulated by the Dubai Financial Services Authority ("DFSA") and only deals with Professional Clients or Market Counterparties and does not deal with Retail Clients as defined by the DFSA.

#### Additional information for investors with residence or seat in France

Robeco Institutional Asset Management B.V. is at liberty to provide services in France. Robeco France is a subsidiary of Robeco whose business is based on the promotion and distribution of the group's funds to professional investors in France.

#### Additional information for investors with residence or seat in Germany

This information is solely intended for professional investors or eligible counterparties in the meaning of the German Securities Trading Act.

#### Additional information for investors with residence or seat in Hong Kong

The contents of this document have not been reviewed by the Securities and Futures Commission ("SFC") in Hong Kong. If there is any doubt about any of the contents of this document, independent professional advice should be obtained. This document has been distributed by Robeco Hong Kong Limited ("Robeco"). Robeco is regulated by the SFC in Hong Kong.

#### Additional information for investors with residence or seat in Indonesia

The Prospectus does not constitute an offer to sell nor a solicitation to buy securities in Indonesia.

#### Additional information for investors with residence or seat in Italy

This document is considered for use solely by qualified investors and private professional clients (as defined in Article 26 (1) (b) and (d) of Consob Regulation No. 16190 dated 29 October 2007). If made available to Distributors and individuals authorized by Distributors to conduct promotion and marketing activity, it may only be used for the purpose for which it was conceived. The data and information contained in this document may not be used for communications with Supervisory Authorities. This document does not include any information to determine, in concrete terms, the investment inclination and, therefore, this document cannot and should not be the basis for making any investment decisions.

#### Additional information for investors with residence or seat in Japan

This document is considered for use solely by qualified investors and is distributed by Robeco Japan Company Limited, registered in Japan as a Financial Instruments Business Operator, [registered No. the Director of Kanto Local Financial Bureau (Financial Instruments Business Operator), No.2780, Member of Japan Investment Advisors Association].

#### Additional information for investors with residence or seat in South Korea

The Management Company is not making any representation with respect to the eligibility of any recipients of the Prospectus to acquire the Shares therein under the laws of South Korea, including but not limited to the Foreign Exchange Transaction Act and Regulations thereunder. The Shares have not been registered under the Financial Investment Services and Capital Markets Act of Korea, and none of the Shares may be offered, sold or delivered, or offered or sold to any person for re-offering or resale, directly or indirectly, in South Korea or to any resident of South Korea except pursuant to applicable laws and regulations of South Korea.

#### Additional information for investors with residence or seat in Liechtenstein

This document is exclusively distributed to Liechtenstein-based, duly licensed financial intermediaries (such as banks, discretionary portfolio managers, insurance companies, fund of funds) which do not intend to invest on their own account into Fund(s) displayed in the document. This material is distributed by Robeco Switzerland Ltd, postal address: Josefstrasse 218, 8005 Zurich, Switzerland. LGT Bank Ltd., Herrengasse 12, FL-9490 Vaduz, Liechtenstein acts as the representative and paying agent in Liechtenstein. The prospectus, the Key Information Documents (PRIIP)the articles of association, the annual and semi-annual reports of the Fund(s) may be obtained from the representative or via the website.

#### Additional information for investors with residence or seat in Malaysia

Generally, no offer or sale of the Shares is permitted in Malaysia unless where a Recognition Exemption or the Prospectus Exemption applies: NO ACTION HAS BEEN, OR WILL BE, TAKEN TO COMPLY WITH MALAYSIAN LAWS FOR MAKING AVAILABLE, OFFERING FOR SUBSCRIPTION OR PURCHASE, OR ISSUING ANY INVITATION TO SUBSCRIBE FOR OR PURCHASE OR SALE OF THE SHARES IN MALAYSIA OR TO PERSONS IN MALAYSIA AS THE SHARES ARE NOT INTENDED BY THE ISSUER TO BE MADE AVAILABLE, OR MADE THE SUBJECT OF ANY OFFER OR INVITATION TO SUBSCRIBE OR PURCHASE, IN MALAYSIA. NEITHER THIS DOCUMENT NOR ANY DOCUMENT OR OTHER MATERIAL IN CONNECTION WITH THE SHARES SHOULD BE DISTRIBUTED, CAUSED TO BE DISTRIBUTED OR CIRCULATED IN MALAYSIA. NO PERSON SHOULD MAKE AVAILABLE OR MAKE ANY INVITATION OR OFFER OR INVITATION TO SELL OR PURCHASE THE SHARES IN MALAYSIA UNLESS SUCH PERSON TAKES THE NECESSARY ACTION TO COMPLY WITH MALAYSIAN LAWS.

#### Additional information for investors with residence or seat in Mexico

The funds have not been and will not be registered with the National Registry of Securities or maintained by the Mexican National Banking and Securities Commission and, as a result, may not be offered or sold publicly in Mexico. Robeco and any underwriter or purchaser may offer and sell the funds in

Mexico on a private placement basis to Institutional and Accredited Investors, pursuant to Article 8 of the Mexican Securities Market Law.

#### Additional information for investors with residence or seat in Peru

The Superintendencia del Mercado de Valores (SMV) does not exercise any supervision over this Fund and therefore the management of it. The information the Fund provides to its investors and the other services it provides to them are the sole responsibility of the Administrator. This Prospectus is not for public distribution.

#### Additional information for investors with residence or seat in Singapore

This document has not been registered with the Monetary Authority of Singapore ("MAS"). Accordingly, this document may not be circulated or distributed directly or indirectly to persons in Singapore other than (i) to an institutional investor under Section 304 of the SFA, (ii) to a relevant person pursuant to Section 305(1), or any person pursuant to Section 305(2), and in accordance with the conditions specified in Section 305, of the SFA, or (iii) otherwise pursuant to, and in accordance with the conditions of, any other applicable provision of the SFA. The contents of this document have not been reviewed by the MAS. Any decision to participate in the Fund should be made only after reviewing the sections regarding investment considerations, conflicts of interest, risk factors and the relevant Singapore selling restrictions (as described in the section entitled "Important information for Singapore Investors") contained in the prospectus. Investors should consult their professional adviser if you are in doubt about the stringent restrictions applicable to the use of this document, regulatory status of the Fund, applicable regulatory protection, associated risks and suitability of the Fund to your objectives. Investors should note that only the Sub-Funds listed in the appendix to the section entitled "Important information for Singapore Investors" of the prospectus ("Sub-Funds") are available to Singapore investors. The Sub-Funds are notified as restricted foreign schemes under the Securities and Futures Act, Chapter 289 of Singapore ("SFA") and invoke the exemptions from compliance with prospectus registration requirements pursuant to the exemptions under Section 304 and Section 305 of the SFA. The Sub-Funds are not authorized or recognized by the MAS and shares in the Sub-Funds are not allowed to be offered to the retail public in Singapore. The prospectus of the Fund is not a prospectus as defined in the SFA. Accordingly, statutory liability under the SFA in relation to the content of prospectuses does not apply. The Sub-Funds may only be promoted exclusively to persons who are sufficiently experienced and sophisticated to understand the risks involved in investing in such schemes, and who satisfy certain other criteria provided under Section 304, Section 305 or any other applicable provision of the SFA and the subsidiary legislation enacted thereunder. You should consider carefully whether the investment is suitable for you. Robeco Singapore Private Limited holds a capital markets services license for fund management issued by the MAS and is subject to certain clientele restrictions under such license.

#### Additional information for investors with residence or seat in Spain

Robeco Institutional Asset Management B.V., Sucursal en España with identification number W0032687F and having its registered office in Madrid at Calle Serrano 47-14°, is registered with the Spanish Commercial Registry in Madrid, in volume 19.957, page 190, section 8, sheet M-351927 and with the National Securities Market Commission (CNMV) in the Official Register of branches of European investment services companies, under number 24. The investment funds or SICAV mentioned in this document are regulated by the corresponding authorities of their country of origin and are registered in the Special Registry of the CNMV of Foreign Collective Investment Institutions marketed in Spain.

#### Additional information for investors with residence or seat in South Africa

Robeco Institutional Asset Management B.V. is registered and regulated by the Financial Sector Conduct Authority in South Africa.

Additional information for investors with residence or seat in Switzerland The Fund(s) are domiciled in Luxembourg. This document is exclusively distributed in Switzerland to qualified investors as defined in the Swiss Collective Investment Schemes Act (CISA). This material is distributed by Robeco Switzerland Ltd, postal address: Josefstrasse 218, 8005 Zurich. ACOLIN Fund Services AG, postal address: Leutschenbachstrasse 50, 8050 Zürich, acts as the Swiss representative of the Fund(s). UBS Switzerland AG,

Bahnhofstrasse 45, 8001 Zurich, postal address: Europastrasse 2, P.O. Box, CH-8152 Opfikon, acts as the Swiss paying agent. The prospectus, the Key Information Documents (PRIIP), the articles of association, the annual and semi-annual reports of the Fund(s), as well as the list of the purchases and sales which the Fund(s) has undertaken during the financial year, may be obtained, on simple request and free of charge, at the office of the Swiss representative ACOLIN Fund Services AG. The prospectuses are also available via the website.

#### Additional information relating to RobecoSAM-branded funds/services

Robeco Switzerland Ltd, postal address Josefstrasse 218, 8005 Zurich, Switzerland has a license as asset manager of collective assets from the Swiss Financial Market Supervisory Authority FINMA. The RobecoSAM brand is a registered trademark of Robeco Holding B.V. The brand RobecoSAM is used to market services and products which entail Robeco's expertise on Sustainable Investing (SI). The brand RobecoSAM is not to be considered as a separate legal entity.

#### Additional information for investors with residence or seat in Taiwan

The contents of this document have not been reviewed by any regulatory authority in Hong Kong. If you are in any doubt about any of the contents of this document, you should obtain independent professional advice. This document has been distributed by Robeco Hong Kong Limited ("Robeco"). Robeco is regulated by the Securities and Futures Commission in Hong Kong.

#### Additional information for investors with residence or seat in Thailand

The Prospectus has not been approved by the Securities and Exchange Commission which takes no responsibility for its contents. No offer to the public to purchase the Shares will be made in Thailand and the Prospectus is intended to be read by the addressee only and must not be passed to, issued to, or shown to the public generally.

## Additional information for investors with residence or seat in the United Arab Emirates

Some Funds referred to in this marketing material have been registered with the UAE Securities and Commodities Authority ("the Authority"). Details of all Registered Funds can be found on the Authority's website. The Authority assumes no liability for the accuracy of the information set out in this material/document, nor for the failure of any persons engaged in the investment Fund in performing their duties and responsibilities.

## Additional information for investors with residence or seat in the United Kingdom

Robeco is deemed authorized and regulated by the Financial Conduct Authority.

#### Additional information for investors with residence or seat in Uruguay

The sale of the Fund qualifies as a private placement pursuant to section 2 of Uruguayan law 18,627. The Fund must not be offered or sold to the public in Uruguay, except under circumstances which do not constitute a public offering or distribution under Uruguayan laws and regulations. The Fund is not and will not be registered with the Financial Services Superintendency of the Central Bank of Uruguay. The Fund corresponds to investment funds that are not investment funds regulated by Uruguayan law 16,774 dated 27 September 1996, as amended.

© Q2/2023 Robeco



The 2024 investment outlook has been compiled by Peter van der Welle (Multi-Asset Strategist) and Colin Graham (Head of Sustainable Multi-Asset Strategies) from Robeco's Multi-Asset team. The sustainable investing outlook was created by Masja Zandbergen (Head of Sustainability Integration), Michiel van Esch (Head of Voting), Rachel Whittaker (Head of Sustainable Investing Research), Gino Betata (FI Analyst/Researcher) and Malene Christensen (FI Analyst/Researcher).

Please visit the Robeco website for more information

